

# Contents

### Introduction

### **Chapter 1 - Word Classes**

Chapter Overview
Common Nouns 1
Common Nouns 2
Proper Nouns 110
Proper Nouns 21
Collective Nouns 1
Collective Nouns 2
Pronouns 1
Pronouns 215
Adjectives 110
Adjectives 2
Verbs 1
Verbs 2
Adverbs 120
Adverbs 22
Prepositions 1
Prepositions 2
Conjunctions 1
Conjunctions 2
Word Classes - Test

## **Chapter 2 - Punctuation**

Chapter Overview	29
Capital Letters and Full Stops 1	30
Capital Letters and Full Stops 2	31
Commas	32
Apostrophes 1	33
Apostrophes 2	34
Quotation Marks 1	35
Quotation Marks 2	36
Direct Speech 1	37
Direct Speech 2	38
Question Marks and Exclamation Marks 1	39
Question Marks and Exclamation Marks 2	40
Parentheses 1	41
Parentheses 2	42
Dashes	43
Hyphens	44
Punctuation - Test	45-46

## **Chapter 3 - Language Skills**

Chapter Overview48
Synonym49
Antonym50
Simile51
Metaphor52
Alliteration53
Colloquialism54
Proverb55
Personification56
Onomatopoeia57
Repetition58
Homonym59
Homophone60
Hyperbole61
Singular and Plural62
Past, Present and Future Tenses63
Language Skills - Test64-66

# **Chapter 4 - Dictionary Skills**

Chapter Overview	68
Alphabetical Order	69
Vowels and Consonants	70
Headwords	71
Pronunciation	72
Word Classes	73
Syllabification	74
Word Meanings	75
Additional Usages	76
Prefixes and Suffixes	77
Compound Words	78
Foreign Words	79
Māori Contributions	80
Dictionary Skills - Test	81-82

### **Chapter 5 - Written Language**

Chapter Overview8	34
Simple Sentences	35
Compound Sentences	36
Paragraphs 18	37
Paragraphs 28	38
Sequencing 1	39



# Contents / Work Diary

### Introduction

<b>Chapter 5</b>	<ul> <li>continued</li> </ul>
------------------	-------------------------------

Sequencing 2		90
Flashbacks		91
First-Person Writing		92
Third-Person Writing		93
Planning an Essay 1		94
Planning an Essay 2		95
Writing from Experien	nce 1	96
Writing from Experien	nce 2	97
Imaginative Writing 1		98
Imaginative Writing 2		99
Transactional Writing	1	100
Transactional Writing	2	101
Proof Reading Basics	3	102
Written Language - To	est	103-106

### **Chapter 6 - Comprehension Skills**

Chapter Overview	108
A Non-fiction Book	109-110
Online News Article 1	111-112
Wikipedia Entry	113-114
Instructions 1	115-116
Online News Article 2	117-118
A Concert Review	119-120
Filling In Forms	121-122
Map Reading	123-124
Instructions 2	125-126
A Blog	127

### **Chapter 7 - Research Skills**

Chapter Overview	129
Selecting a Topic	130
Brainstorming	131
Study Questions	132
Information Sources	133
Fact or Opinion	134
Recording Information 1	135
Recording Information 2	136
Organising Information	137
Colour and Lettering	138
Presenting Information 1	139
Presenting Information 2	140
Research Skills - Test	141-142

### **Answer Section**

Chapter 1 - Word Classes	A1-A2
Chapter 2 - Punctuation	A2-A4
Chapter 3 - Language Skills	A4-A5
Chapter 4 - Dictionary Skills	A5-A7
Chapter 5 - Written Language	A7
Chapter 6 - Comprehension Skills	A7-A8
Chapter 7 - Research Skills	A8-A9

due date	page	work required	finished	marked









# Collective Nouns 1

Word Classes

A collective noun is a word that names a group of people, animals or things.

A flock of sheep A bunch of flowers A crowd of people

When people don't know the right collective noun to use, they may resort to the phrase 'a lot'. You will improve the quality of your writing if you make an effort to find out the correct collective noun for the group. Some collective nouns can be used for a number of groups.

Example: bunch - (keys, flowers, grapes); flock - (sheep, birds) pair - (shoes, socks, scissors)

## **Groups of Things**

- Complete the following with a collective noun.
- of bees a)
- of kittens b) a
- of sheep c) a
- of fish d) a
- of wild dogs e) a
- Complete the following sentences with the appropriate word.
- a) a crew of
- b) a choir of
- c) a class of
- d) a gang of
- e) a band of

а

an

# **B** Lions and Locusts

- 1 Add collective nouns to complete these sentences. They are from a story about wildlife in Africa.
- a) The of lions prowled the grassy plain.
- b) The corn crop was destroyed by a of locusts.
- c) A of cattle grazed quietly by the river.
- d) A of horses were put in harness.
- e) Across the blue sky of
- swallows flew towards the sun.



# C Look Every Which Way

In the wordfinder are the answers to the exercise below. Find the word and circle it in the puzzle, then write the answer in the space provided. You will need to look in all directions.

of flowers

a)	а
b)	а
c)	а
d)	а
e)	а
f)	а
g)	а

of books
of beads
of elephants
of birds
of cards
of monkeys
of stars

of soldiers

Α	В	S	Υ	М	R	Α	L	0	S
G	С	Т	D	F	G	Н	I	J	N
Α	D	R	Е	Н	K	L	В	М	Α
L	N	I	0	Р	0	0	R	Т	ı
Α	D	N	Q	R	K	S	Α	Т	С
X	V	G	U	С	С	W	R	Х	I
Υ	Α	Υ	0	В	Α	Z	Υ	С	S
D	Е	L	F	G	Р	Н	I	J	U
K	F	L	М	N	0	Р	Q	U	М
В	0	U	Q	U	Е	Т	R	S	Α



# **Apostrophes 2**



An **apostrophe** ( ') can also be used to show that an object has one owner or more than one owner. This is shown by placing the apostrophe either before or after the s. To decide whether the apostrophe comes before or after the s, ask yourself 'who owns this object'? If the sentence indicates one owner, the apostrophe comes before the s. When there is more than one owner, the apostrophe is placed after the s.

Examples: The cat's tail was broken.

The tail (singular) is owned by the cat (one cat), therefore the apostrophe comes before the s.

The cats' tails were broken.

The *tails* (plural) are owned by the *cats* (more than one cat), therefore the apostrophe comes after the *s*.

### **A** Who Owns This?

- 1 Make a text box with just an apostrophe in it. Make the text size large. Place an apostrophe in these sentences to show a single owner.
- a) The dogs paw
- b) A ladys purse
- c) My friends mother
- d) A cows tail
- e) A farmers tractor
- 2 Place a large text box apostrophe in these sentences to show the objects have more than one owner.
- a) The fishes scales
- b) The dogs tails
- c) The boys mp3 players
- d) The girls cellphones
- e) The triathletes canoes

## **B** Circus, Circus

- 1 Place an apostrophe to show possession. Be careful of plurals.
- a) The ringmasters coat
- b) The elephants trunk
- c) The monkeys jackets
- d) The circuss band
- e) The acrobats costumes
- f) The horses coats
- g) The small dogs hat
- h) The clowns costumes
- i) The audiences tickets
- j) The ticketsellers clipper

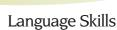


# **©** Where Does the Apostrophe Go?

- 1 Write out these sentences and put the missing apostrophe in the correct place.
- a) The keas beak was sharp, strong and curved.
- b) The farmers dog followed at his heel.
- c) The students prizes were presented to them.
- d) The childs foot was caught between the fence wires.



# Antonym



An **antonym** is a word having the opposite meaning to another. Sometimes the simple addition of a prefix to a word can reverse its meaning. Examples: Words with opposite meanings (antonyms): strong - weak Adding a prefix to reverse meaning: appear > disappear

### A Circle It

# 1 Study the first word in the list and then circle its antonym from the three choices available.

a)	absent	pleasant	purchase	present
b)	bent	straight	senior	selfish
c)	bitter	singular	shallow	sweet
d)	coarse	fine	foreign	foolish
e)	dirty	clever	clean	conceal
f)	inferior	superb	superior	selfish
g)	heavy	light	luminous	loose
h)	defend	attach	attempt	attack
i)	liberty	rule	restriction	rival
j)	private	public	purchase	poverty

## **B** Add and Change

- 1 Change these words to antonyms by adding a prefix to the word.
- a) advantage
- b) trust
- c) comfortable
- d) necessary
- e) normal
- f) convenient
- g) happy
- h) sane
- i) order
- j) legible

# **G** A Glidogram

The clues will help you complete this glidogram puzzle. All words are opposites of the clues given.



Opposites of : left ste

stench stay shabby decide respect small timid smooth

R				
	R			
		R		
			R	
				R
S	C	0	R	N
		R		
	R			
R				

# **D** Just the Opposite

- 1 Change the highlighted words to their antonyms when you rewrite the sentence.
- a) The plain girl was always smiling.
- b) We will leave on the bus early in the morning.

# Headwords

## Dictionary Skills

When one word has a number of slightly different meanings (as in the cheese example) the different meanings are numbered.

When two or more words with quite different meanings happen to be spelt the same, they are listed as separate headwords and mould<sup>2</sup>  $mould^3$ followed by a raised number like this: **mould**<sup>1</sup>

Example Entries:

cheese (say cheez) noun

- 1. any of various solid foods made from the curd of milk.
- 2. a conserve of fruit with a similar texture: 'lemon cheese'. [Latin caseus]

chef (say shef) noun

a cook, especially the head cook in a restaurant.

[French chief]

## **One After Another**

Turn to any page of a dictionary and list ten headwords that follow each other down a page.

a)

b)

c)

d) e)

f)

g)

h)

i)

j)





## **B** In Order

Place these entry words in alphabetical order as they would be found in a dictionary.

> zombie zap zinnia zoom

> > zero

zebra zone zany zip zigzag

a)

c)

e)

g)

i)

b)

d)

f)

h) j)

# **More Meanings**

Use a dictionary to look up the headword *graft*. You should find three meanings labelled graft <sup>1</sup>, graft <sup>2</sup>, graft <sup>3</sup>. List them here.

graft 1 :

graft<sup>2</sup>:

graft<sup>3</sup>:

Find another headword that has numbers attached, similar to those above. List the words and their different meanings as in the exercise you have just completed.

1 2

3



# **Imaginative Writing 1**

A Step 1 - Brainstorming Ideas

How your essay ends



Imaginative writing is about the ideas your imagination presents to you. Your imagination can fly! Anything is possible, from battles with hideous creatures, exploring underground caverns, finding hidden treasure or even time travel! Your imagination can be an endless source of exciting choices to write about. When writing from imagination, it is wise to keep to one event and develop it so that your reader is able to easily follow your story.

If a story about travelling somewhere wild and unexplored pops into your imagination, try to write about one part of that big idea. Your essay could turn into a book it you try to write about everything! You need to narrow the big idea down into

There before us . . .

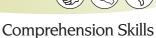
**B** Step 2 - Sequencing Ideas

smaller parts that could make good essay topics such as: Faced with Terror!

	-		_	
1	My imaginative writing	g will be about :	1	Sort the ideas from your brainstorm into a sequence. Remember the most straightforward writing sequence is chronological order.
2	idea. What could hap	ming session on your exciting pen? Who would be there?		1] 2] 3] 4] 5] 6]
0	Step 3 - The Essay			
1	Using the sequence	of ideas you wrote in <b>B</b> complet	te an E	ssay Plan for your 'Imaginative Writing' story.
	Introduction How your essay starts			
	Body What happened			
	Conclusion			



# Online News Article 2 - continued



## **A** Exploring Mars

- 1 Read the BBC newsite article on page 117, then answer these questions with short answers and facts.
- a) What do the initials MRO stand for?
- b) How long has the MRO satellite been orbiting Mars?
- c) How many instruments does the MRO have onboard?
- d) Which of these instruments has proved water exists on Mars?
- e) How would you describe the water found on Mars?
- f) Which crater clearly shows signs of flowing water?
- g) Who first noticed the dark streaks on the surface of Mars?
- h) What is the nick-name given to the planet Mars?
- i) Who is the MRO project scientist at NASA?
- j) What name have scientists given the darkish streaks on Mars.

## **B** In Your Own Words

- 1 Michael Meyer is the lead scientist for NASA's Mars Exploration Program. Why is he so excited about the discovery of water on Mars.
- 2 Water on Earth becomes ice at -0° celsius. How come water on Mars can flow at temperatures warmer than -23° C?
- 3 What is an important quality of perchlorates for future manned missions to Mars?

# **C** Navigating the Site

- 1a) List the categories of news stories available on this site.
- b) What three platforms, other than a computer, can this BBC News now be delivered on?



# Selecting a Topic



If you are doing some research and you get the opportunity to **choose your topic**, it is important you select something that really interests you so that your efforts can be maintained over a number of weeks. Your topic should be one that excites you enough to find out more than you already know, and your study questions should require you to expand any personal knowledge you already have on the topic.

# **A** What Interests Me?

1 Fill in the following chart with possible topics to research.

famous people	famous events
inventions	living things
cultures	others

# **B** What Will I Research?

1 List ten topics you would find interesting to research and present as a project.

# **C** Making My Choice

- 1 Narrow down the list in **B** to the one topic that would be interesting to research in-depth.
- a) I would like to research and base a project on :
- b) Write one or two sentences explaining why you have chosen this research project.



# **Answer Section**

## Pages 8 - 20 **Word Classes**

#### Page 8 - Common Nouns 1

Place - office, hospital, theatre, marina, garage. Animal - zebra, kangaroo, buffalo, armadillo, stoat. Thing - phone, belt, hinge, iceberg, cloud.

B1 b) bird / butterfly / plane c) pear / apple d) boat e) wheel f) lizard / fish / snake g) rabbit / kiwi i) piano / keyboard h) tree / doa C1 a) church b) lizard c) tar d) violin

student's own sentences using - trumpet, cafe, dirt, ferret, sheep

#### Page 9 - Common Nouns 2

A1 a) The pointed or rounded end.

e) cattle

A rubbish dump.

b) A competition between rivals.

An ethnic group. c) A line of things.

An argument. d) A door fastener

A small coil of hair. student's own answers

B1

Rugby, morning, family, brother, school, club, home, tradition, games,

Common nouns in paragraph - grub, huhu, tangata whenua, tataka, bark, trees, kauri, kahikatea, rimu, grubs, bush

#### Page 10 - Proper Nouns 1

student's own answers

B1 a) The Sky Tower in Auckland is sometimes used for bungy jumping.

b) In Christchurch, Hagley Park is a popular place for walking, jogging and cycling.

c) Walking the Milford Track is many hiker's dream.

student's own answers

### Page 11 - Proper Nouns 2

student's own answers

B1 a) The name of this school is Bayfield High School.

b) The Waipoua Forest is the largest forest in Northland.

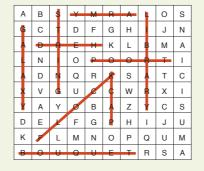
c) The island to the south of the South Island is called Stewart Island.

New Zealand, Moeraki Boulders, Oamaru, South Island. student's own answers

#### Page 12 - Collective Nouns 1

A1 a) swarm / hive b) litter c) flock d) school / shoal e) pack a) sailors b) singers c) students / pupils d) thieves / labourers e) musicians a) pride b) swarm / plague c) herd e) flock / flight d) team a) bouquet b) library c) string d) herd e) flock h) galaxv f) pack g) troop i) army

#### Page 12 - continued



#### Page 13 - Collective Nouns 2

A1 a) troupe b) congregation c) audience d) menagerie e) queue

Explanations given can include -

a) clothes, newspapers

b) scones bread d) players, horses

c) furniture

Collective nouns in the paragraph - caravan, forest, horde, stand, bunch

C2 a) caravan - wagons following one another

- large area of trees b) forest - large group of people c) horde d) stand - group of trees

- group close together e) bunch

#### Page 14 - Pronouns 1

THEIR / I / WE / SHE / THEY / HE / YOU / WHO / IT / ME / HIM / HER / US / THEM / OURS / MINE

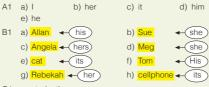
their, I, we, she, they, he, you, who, it, me, him, her, us, them, ours, mine

B1 he, her, them, we, she, his, it, him

Pronouns in paragraph - my, I, our, us, he, C1 us, he, his, we, our, he, us, we

Pronouns used in the postcard - Everyone, I, my, we, our, we, We, I'll, everyone

#### Page 15 - Pronouns 2



student's own answers

### Page 16 - Adjectives 1

student's own answers Α1 B1 a) tall, blue

b) sickly pale c) angry, white d) old wooden e) tennis, flower f) pro, glassy

g) derelict, uncomfortable h) bright

student's own answers

D1 a) A small (girl) wore red (gumboots) b) The weather was cold and wet.

c) The angry director walked off the stage.

d) A hungry boy ate the fruit cake.

e) The wooden canoe ran onto the sandy (beach)

f) Spreading (trees) shaded the (beach)

D2 student's own answers

#### Page 17 - Adjectives 2

examples :

a) cautious, wary b) dangerous, hazardous d) determined, persistent c) prompt, nimble

e) complete, whole f) strong, forceful g) fragile, delicate h) disturbed, fearful i) skilful, clever j) huge, massive

I) lively, agile cautious, nimble, complete, dangerous, massive, strong agile, fearful, light, forcible, determined, achievable,

student's own answers, examples only: softball, blond, gentle, cotton, purple, large, glass, leather, red

student's own answers

k) powerful, forcible

#### Page 18 - Verbs 1

A1 a) study b) cry c) shine/twinkle d) write e) cut

B1 a) stretched b) slid c) crawled d) yelled e) raced

C1 a) staggered b) sped e) shuffled

c) cascaded d) skidded

applaud - cheer shout - exclaim talk - chat shriek - yell titter - snigger question - ask

bellow - roar snap - snarl choke - strangle moan - groan

d) ago

screech - scream

## Page 19 - Verbs 2

student's own answers

B1 a) (bloomed) The plant bloomed each morning.

b) (dilute) To complete the experiment he had to dilute with water

c) (grimaced) He grimaced as though he felt a sharp

d) (shout) A voice was heard to shout across the river.

Underlined verbs in paragraph - leapt, watched, plunged, hit, disappeared, surfaced

student's own answers

#### Page 20 - Adverbs 1

examples only - student's own answers

a) swiftly b) silently c) slowly d) gently

e) loudly

examples only - student's own answers a) yesterday b) soon c) before

examples only - student's own answers

a) here c) on

b) ahead d) everywhere e) anywhere

examples only - student's own answers b) happily, loudly c) sweetly, softly

d) clearly, distinctly e) angrily, worriedly f) cheekily, slyly g) broadly, wickedly

h) carefully, anxiously i) sadly, bitterly

j) quietly, gently

examples only - student's own answers

a) stealthily, silently b) heavily, suddenly c) bravely, furiously d) strongly, vigorously f) smartly, clumsily e) lightly, hurriedly

examples only - student's own answers a) obstinately b) energetically

c) usually d) calmly